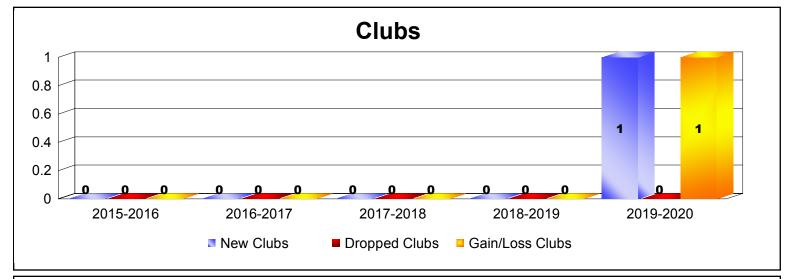
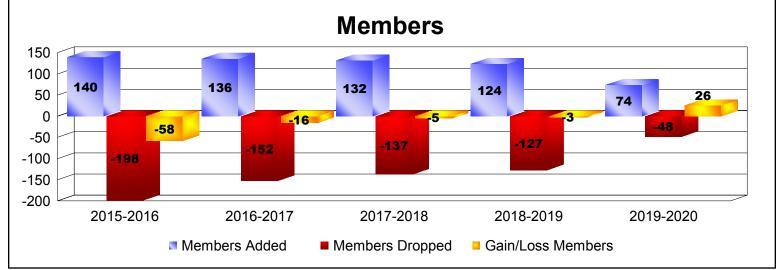
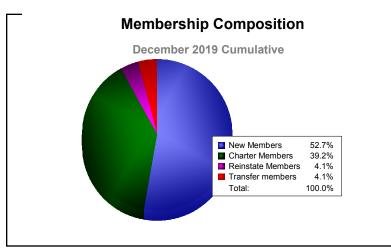
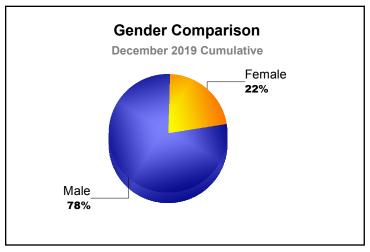
District 108IA3 As of December 2019 Cumulative

Year	New Clubs	Dropped Clubs	Gain/ Loss Clubs	New Members	Charter Members	Reinstate Members	Transfer Members	Total Member Added	Total Members Dropped	Gain/ Loss Members
2015-2016	0	0	0	122	0	7	11	140	-198	-58
2016-2017	0	0	0	121	0	2	13	136	-152	-16
2017-2018	0	0	0	122	0	6	4	132	-137	-5
2018-2019	0	0	0	104	0	9	11	124	-127	-3
2019-2020	1	0	1	39	29	3	3	74	-48	26
Average	0	0	0	102	6	5	8	121	-132	-11









MBR0065 Page 1 of 1 1/6/2020 4:32:29AM